

## **Environmental Disclosure Information – Quarterly Comparisons**

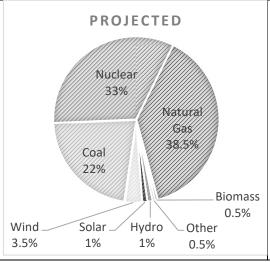
#### **Major Energy Electric Services, LLC**

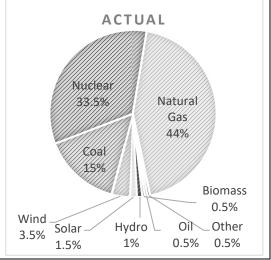
### **Projected Data for the 2023 Calendar Year**

Actual Data for the Period 01/01/23 to 12/31/23

## Generation Resource

Mix A comparison
between the
sources of
generation
projected to be
used to generate
this product and
the actual
resources used
during this period.





# Environmental Characteristics-


A description of the characteristics associated with each possible generation resource.

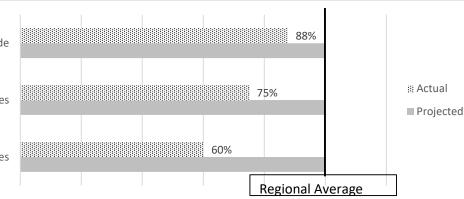
Biomass Power	Air Emissions and Solid Waste	
Coal Power	Air Emissions and Solid Waste	
Hydro Power	Wildlife Impacts	
Natural Gas Power	Air Emissions and Solid Waste	
Nuclear Power	Radioactive Waste	
Oil Power	Air Emissions and Solid Waste	
Other Sources	Unknown Impacts	
Solar Power	No Significant Impacts	
Unknown Purchased Resources	Unknown Impacts	
Wind Power	Wildlife Impacts	

#### Product-specific projected and actual air emissions for this period compared to the regional average air

emissions.

Air Emissions -





Radioactive		
Waste –		
Radioactive waste		
associated with		
the product.		

Туре:	Quantity:	
High-Level Radioactive Waste	Unknown	Lbs./1,000 kWh
Low-Level Radioactive Waste	Unknown	Ft³/1,000 kWh

With in-depth analysis, the environmental characteristics of any form of electric generation will reveal benefits as well as costs. For further information, contact Major Energy Electric Services, LLC at www.majorenergy.com or by phone at 1-888-625-6760.